

Homeless Services and Strategy Update

City of Tacoma | Neighborhood and Community Services

City Council Study Session June 13th, 2023

1





- Inclement Weather Response
- Implementation of Tacoma Municipal Code 8.19
- Shelter Update
- Strategy Update
- Next Steps

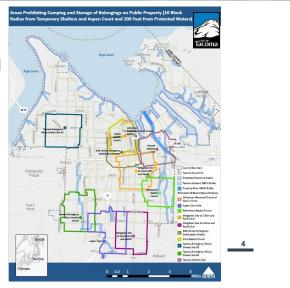
2

Inclement Weather Response Cold Weather Hot Weather Air Quality Supplies Shelter **Advisories** 32 Degrees or 35 85 Degrees Above 101-Supplies provided or Existing Shelters overflow during Tier 1 degrees with Unhealthy for Reimbursement Inclement Weather; additional rain/wind sensitive groups depending on Need Warming Centers during cold and Shelter Type; Heat weather. Increased capacity by events - Water for distribution; Air events - masks for distribution Tier 2 20 degrees or 90 Degrees Above 151-90 or Higher- Use existing Day Center/Shelters, open Cooling significant Unhealthy amount of Centers.; Above 151- Use Existing Day Center/Shelters add Air snowfall **Quality Center**

3

Implementation of TMC 8.19

- All Areas have been sufficiently noticed
- 100% Voluntary Compliance Achieved
- Overall Stats
 - 62 encampment removals
 - 54 encampment removals within No Camping Zones
 - 1.03 million lbs of debris removed November 15th, 2022 Present
 - Cleveland Way: 181,890lbs
 - Levee Road: 186,240lbs
 - Outreach
 - Contacts made: 1,480
 - Interested in Services: 694 (46.89%)
 - Placed in Shelter: 123 (8.31%)



Implementation of TMC 8.19

Homeless Engagement Alternative Liaison Team Outreach Stats

	3 ½ months <u>before</u> the implementation	3 ½ months <u>after</u> the implementation	3 months <u>after last</u> update	Total after implementation
Prohibited Areas	Aug. 1st, 2022- Nov. 14th, 2022	Nov. 15th, 2022- Feb. 28th, 2023	March 1 st , 2023- May 31 st , 2023	
Offered Services	194	485	431	916
Accepted Services	95	307	232	539
Acceptance Rate	49%	63%	54%	59%
Non- Prohibited Areas	Aug. 1 st , 2022- Nov. 14 th , 2022	Nov. 15 th , 2022- Feb. 28 th , 2023	March 1 st , 2023- May 31 st , 2023	Total after implementation
Offered Services	208	164	400	564
Accepted Services	110	79	206	285
Acceptance Rate	53%	48%	52%	51%

5

Implementation of TMC 8.19

Capacity of Emergency, Temporary, and Safe Parking Beds

	3 ½ months <u>before</u> the implementation	First update after implementation	Since last update
Dates	Nov. 14th, 2022	March 14th, 2023	March 14 th , 2023- Today
Emergency Shelters	380	430	462**
Temporary Shelters	112	112	112
Permanent Shelters	648	620*	620
Safe Parking	0	0	40
Total	1140	1162	1234

*Permanent shelter decreased in response to post Covid-19 and adjusted for operational ability.

**The Freedom Project is expected to be completed the week of June 12th.

Implementation of TMC 8.19

311 Requests Related to Homelessness

Prohibited Areas

Pronibited A	reas		
	3 ½ months before the implementation	3 ½ months <u>after</u> the implementation	3 months <u>after</u> <u>last</u> update
Prohibited Areas	August 1 st - November 14 th , 2022	Nov. 15 th , 2022– Feb 28 th , 2023	March 1 st , 2023- May 31 st , 2023
Request for Outreach	1134	770	856
General Complaints about Homelessness Issues	170	134	124
Illegal Dumping	181	141	90
Miscellaneous	46	37	19
Total	1531	1082	1089

Non- Prohibited Areas

	3 ½ months before the implementation	3 ½ months <u>after</u> the implementation	3 months <u>after</u> <u>last</u> update
Non- Prohibited Areas	August 1 st - November 14 th , 2022	Nov. 15 th , 2022– Feb 28 th , 2023	March 1 st , 2023- May 31 st , 2023
Request for Outreach	441	387	515
General Complaints about Homelessness Issues	68	88	121
Illegal Dumping	77	97	61
Miscellaneous	9	21	14
Total	595	593	711
Citywide Total	2126	1675	1800

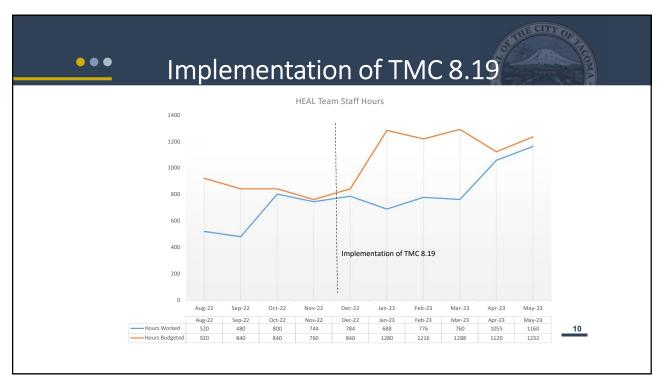
7

Implementation of TMC 8.19

South Sound 911 Safety Stats

Prohibited Areas	3 ½ months <u>before</u> the implementation	3 ½ months <u>after</u> the implementation	3 months <u>after last</u> update
Dates	August 1st- November 14th, 2023	Nov. 15th, 2022– Feb 28th, 2023	March 1 st , 2023- May 31 st , 2023
Total Calls for Services	34,361	35,481 (+1,120)	46,271 (+10,810)

•••		ementat			19
	Prohibited Areas	3 ½ months <u>before</u> the implementation	3 ½ months <u>after</u> the implementation	3 months after last update	
	Dates	August 1st- November 14th, 2022	Nov. 15th, 2022– Feb 28th, 2023	March 1st, 2023- May 31st, 2023	
	Number of HEAL FTEs	4	5	7	
	Number of Budgeted HEAL FTEs	5	8	8	
	Number of Hours worked by HEAL*	2120	2672	3031	
	Estimate of Hours at Full Capacity*	2960	3736	3368	9



Implementation of TMC 8.19

Enforcement of the TMC 8.19

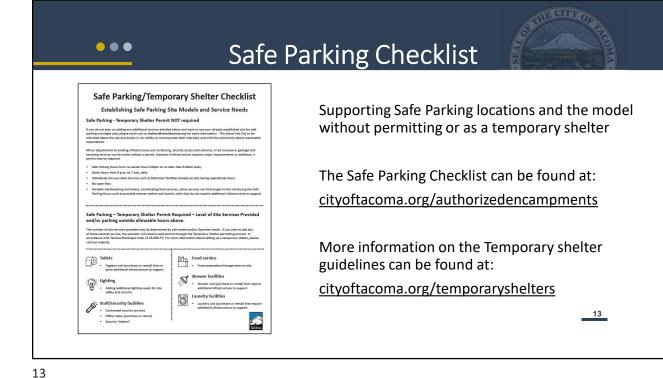
- To date, achieved 100% voluntary compliance
- No infractions issued, no fines issued, and no arrests performed under TMC 8.19

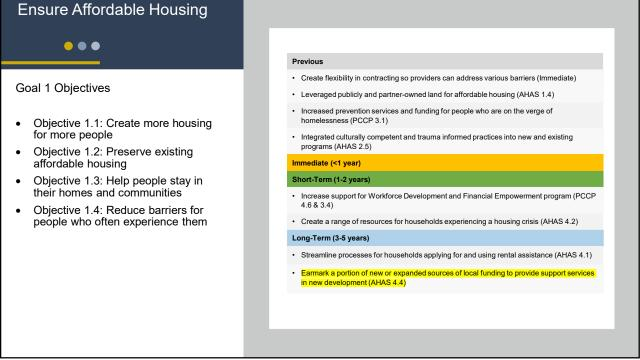
11

11

Shelter Update Tacoma Emergency Micro-Shelter Site #3 June 2023 June 2024 Emergency Low Income Housing Institute Tacoma Emergency Micro-Shelter Site #4 85 June 2024 October 2023 Emergency Low Income Housing Institute Aspen Court December 2023 Low Income Housing Institute 2023 Emergency Veteran's Village August 2023 August 2024 July 26th Forward Operating Base Hope







Access Services and Support



Goal 2 Objectives

- Objective 2.1: Provide access to hygiene, outreach, and seasonal weather shelter for unhoused residents of Tacoma.
- Objective 2.2: Streamline access to services through improved tracking and coordination to support unhoused residents in Tacoma.
- Objective 2.3: Deploy targeted strategies to reduce barriers and increase access for priority populations to shelter, treatment and permanent housing.
- Objective 2.4: Collaborate with community and businesses to mitigate the impacts of homelessness.

Previous

- Hire additional Program Development Specialists for the HEAL Team
- · Eliminate known barriers to accessing shelter.
- Establish strategic outreach schedule with HEAL Team and service providers. (Immediate)

mmediate (<1 year)

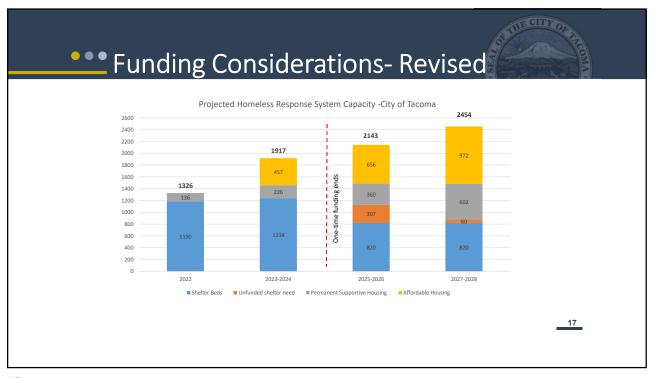
- Coordinate internal and external partners before people exit facilities into homelessness.
- Collect and analyze quantitative and qualitative data from those with lived experience
- Develop a targeted approach for BIPOC populations from homelessness into sustainable housing
- Visual Dashboard to track fluidity of services and shelters access (PCCP 5.8)

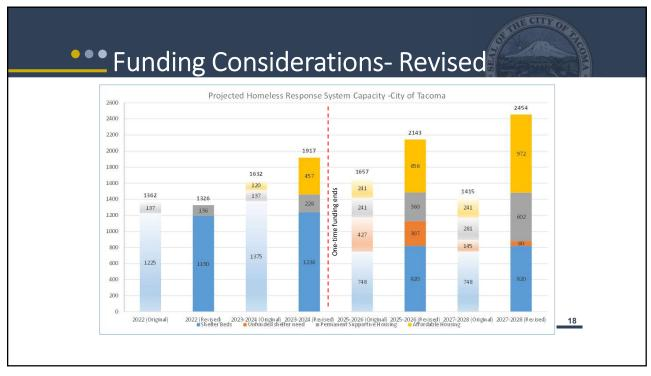
Short-Term (1-2 years)

- Create a "By-Name List". (PCCP 5.1)
- Create and implement outreach processes and capacity that allows for on-demand services
- · Directly fund expansion of detox for immediate access to treatment facilities.
- Implement protocol to strengthen the referral process to shelter and services (PCCP 2.3)
- Continue to work with local stakeholders to collaborate and develop solutions for supportive housing units in Tacoma/Pierce County.

15

Funding Considerations Projected Homeless Response System Capacity -City of Tacoma 1697 1632 1415 1362 137 281 ends 281 One-time funding 2027-2028 2023-2024 2025-2026 ■ Shelter Beds ■ Unfunded shelter need ■ Permanent Supportive Housing ■ Affordable Housing *Reflects peak capacity as the City transitions out of temporary and emergency shelter to more sustainable housing. Available capacity at the end of 2026 will reflect the capacity demonstrated in 2027-2028 16







Next Steps



- Temporary Emergency Micro-Shelter (TEMS) 3 Community Meeting
 - June 29th, 2023 from 6-7:30pm
 - First Christian Church, 602 N Orchard St.
- Veteran Village, 82nd and Pacific, Community Meeting
 - July 26th, 2023 from 6-7:30pm
 - On-site, 8208 Pacific Ave

19

19



Homeless Services and Strategy Update

City of Tacoma | Neighborhood and Community Services

City Council Study Session June 13th, 2023